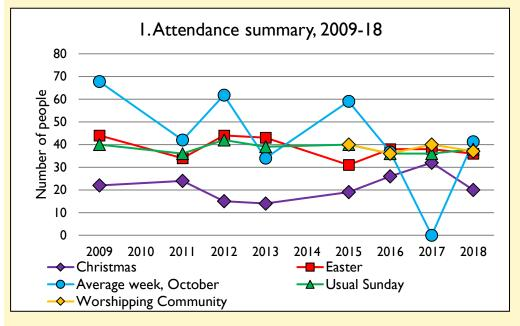
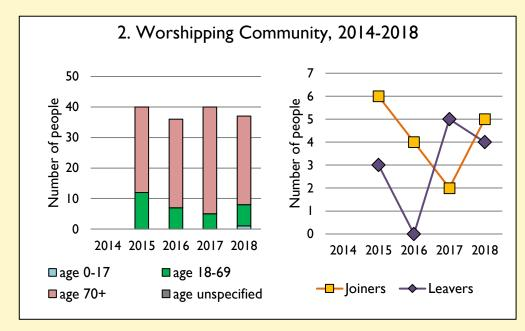
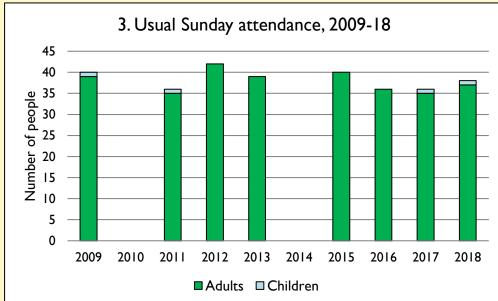
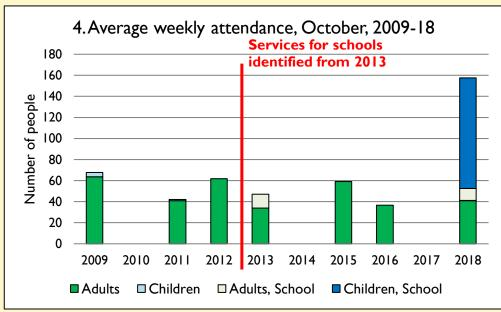
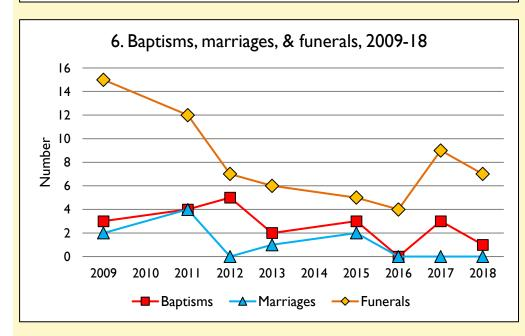
Dashboard for the parish of Blackburn: St Stephen in the Deanery of BLACKBURN WITH DARWEN

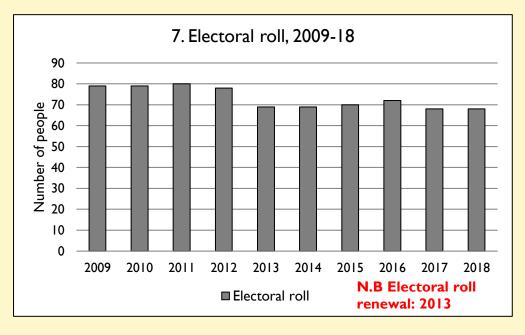












Variations in attendance from year to year may be the result of changes in the number of churches that submitted returns, or changes in parish/benefice structure.

Number of churches included in returns: 2009 I; 2010 0; 2011 I; 2012 I; 2013 I; 2014 0; 2015 I; 2016 I; 2017 I; 2018 I.

Produced by the Research and Statistics Unit, Church House, Great Smith Street, London SWIP 3AZ. Date of production: 30/8/19

Every effort has been made to ensure that data are reliable. We would be grateful to be notified of any significant errors or omissions by email to statistics.unit@churchofengland.org

Parish census and deprivation summary

Parish population (2011): 4825

- m. io.: population (=0.1.). 10=0			
	Parish	Diocese	National
% aged 0-17	34%	21%	21%
% aged 18-44	39%	35%	37%
% aged 45-64	18%	26%	25%
% aged 65 & over	8%	18%	16%
% Christian	21%	67%	59%
% non-Christian religion	69%	8%	9%

Parish deprivation rank (IMD, 2015): 1144 (1=most deprived parish in the Church of England, 12,425=least deprived)

Parish code: 530043

For more detailed census & deprivation info: see http://arcg.is/1RaS4CS https://www.churchofengland.org/researchandstats and http://www2.cuf.org.uk/poverty-england/poverty-map

Number of churches in parish (2018): I

5. Percentage children, 2009-18

7%
6%
5%
4%
3%
2%
1%
0%
2009 2010 2011 2012 2013 2014 2015 2016 2017 2018

— Usual Sunday (aged <16)
— Average week, October, excluding school services (aged < 16)
— Worshipping community (aged < 18)

This dashboard contains figures as submitted by churches currently in the parish **Attendance statistics:** taken from annual Statistics for Mission returns.

Average weekly attendance: attendance at Sunday and midweek church services & fresh expressions in October; Figs 1 & 5 do not include attendance at services for schools. Easter: Easter Eve & Easter Day; Christmas: Christmas Eve & Christmas Day.

Baptisms: all baptisms & thanksgivings.

Marriages: marriages and services of prayer & dedication after civil marriages.

Funerals: those held in church & at crematoria/cemeteries.

Worshipping Community information has been collected from 2012 onwards.

Census data: taken from the 2011 national Census.

Deprivation statistics: IMD taken from the English Indices of Deprivation, published by the Department for Communities & Local Government, Sept 2015.

The above statistics have been mapped onto parish boundaries so are approximations. For more information, see:

https://www.churchofengland.org/researchandstats



